


EVERART BOARD®

The expressive laminated aluminum composite board




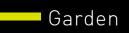


ART The story of dignity BOARD®


A place for gentle reflection and understated warmth. Bring tasteful elegance to your household with the Ever Series of lifestyle products.

















Acty Oak

The texture of light oak color that faithfully expresses the wood's dense hardness creates warmth in a calm atmosphere.






Office, Hotel & Apartment







10

EVER ART BOARD : Brown Gray



Facaede exterioir




EVER ART BOARD : Matt Black









EVER ART BOARD®

with the Ever Series of lifestyle products.




Ohya Stone

This is a pumice tuff stone mined in Japan. Very oriental texture but it can also fit with modern urban design.




Garden













EVER ART BOARD®

A place for gentle reflection and understated warmth. Bring tasteful elegance to your household with the Ever Series of lifestyle products.







20

Car yard









23



EVER ART BOARD : RC





A place for gentle reflection and understated warmth. Bring tasteful elegance to your household with the Ever Series of lifestyle products.




EVER ART BOARD : Cedar Bark





— Japanese garden






















EVER ART BOARD : Ohya Stone





EVER ART BOARD : Walnut





EVER ART BOARD : Jarrah





10-YEAR

2. On cracking of the laminate sheet



Expression

The texture is based on real materials as a motif, which will perfectly serve areas subject to landscape regulations or create spaces.



Easy handing

Not only for new constructions, this board is perfect for occasions requiring speedy construction.



Durability

We take pride in our 20 years of strength and quality.



Workability

Due to the panel type, the construction period can be significantly shortened compared to stone masonry & stone pitching.

NATURALIOUCE

Unlike matte-finish surfaces, this series of products features a delicately textured surface for an extremely realistic result.







The delicately textured surface creates subtle light and shadows to produce an ambience unlike any other.

Takasho has created a material with an appearance as realistic as its natural touch texture.

This ideal building material resolves many issues associated with natural materials, which can decompose, corrode, or make construction difficult.











32



Size W910xH1820 W910xH2440/ t:3

Size W1000xH2000 t:0.6 t:1 t:2

WOOD TEXTURE

33 Designs

The classy and imposing fine-grained beauty will bring a dignified atmosphere in your home.















Jarrah Slim









Natural Pine



Spring Oak



Red Wood



White Pine













Organ Wood Dark

Charcoal Gray

Acty Oak

Dark Pine

Light Oak Natural Wood

Ivory Wood













Greige

Honey Oak*

Brown Classic* Green Classic*

Natural Classic*











Cherry Oak*

American Walnut*

White Classic*






EVER ARTBOARD® DESIGN VARIATION

Black Ceder*

Green Pine

*Natural touch surface (embossing texture)


















Matt Black













Rusty Copper Board image



*Natural touch surface (embossing texture)

EVER ARTBOARD® DESIGN VARIATION



Random Stone Brown



Random Stone White



Random Stone Black



Reinforced Concrete



Reinforced Concrete Ceder



Ohya Stone



Tile Travertine



Limestone



Nuts White



White Granite



Red Granite



White Marble




Caffe Mocha



Antique Brown



Old Black



Sepia Marble



Travertine



Slate



The classy and imposing fine-grained beauty will bring a dignified

Size W910xH1820 W910xH2440 t:3

ssive laminated composite board

BOARD

TEXTURE

Designs

atmosphere in your home.





Ajiro



Kakuhagi



Cedar Bark



Kenninji Susu Take*



Sumi Ink



Tiger Hishigi



Sarashi Hishigi



Hinoki



Kyoto Kaki Cha*



Kyoto Kare Iro*



Kyoto Kuro Cha*



Kyoto Kara cha*



Chestnut*



Naguri*



Sunahada Loess



Sunahada White



TEXTURE



The classy and imposing fine-grained beauty will bring a dignified atmosphere in your home.






Juraku Loess





Ryusen Loess



Ryusen White



Ryusen Pure White

*Natural touch surface (embossing texture)

Looks just like real one

This is an aluminum composite board covered with highly weather-resistant sheet, ensuring high resistance to rainwater and sunlight and lasting long without corrosion.

Workability-oriented specification

Not only for new constructions, this board is perfect for occasions requiring speedy construction such as the renovation of a shop.

Unlimited possibilities

On walls, ceilings, outdoor and indoor...there are many places where are good for **EVER ART BOARD**. Because it is a light material, it will save a lot of man power for the contractions, which will also save the budget.

Aluminum panel type

Composite board type



910x1820mm

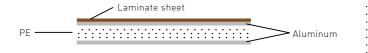
KG



910x2440mm



3.0mm	3.0mm	0.6mm	1.0mm	2.0mm
4.0kg	5.4kg	3.2kg	5.4kg	10.8kg



Laminate sheet

Aluminum


FIRE CLASS CERTIFICATION NUMBER*

COUNTRY CERTIFICATION NUMBER

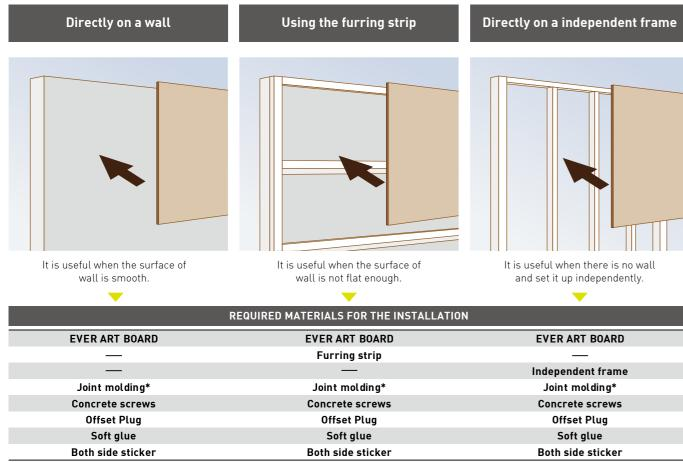
 JAPAN
 NM3349, NM3435

 AUSTRALIA
 AN/NZS 1530.3-1999

*Fire class certification is only applied for EVER ART BOARD aluminum panel type.



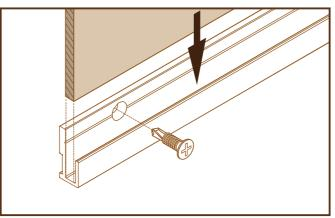
How to install EVER ART BOARD

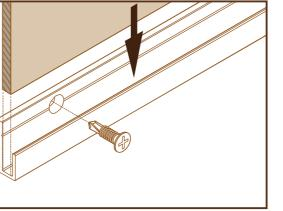


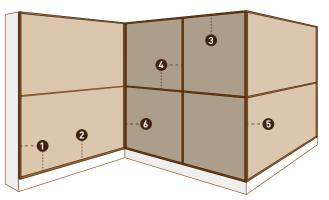
*Joint molding can be also used with Easy-Clip molding, Square frame or Joint frame

Joint molding










Frame molding





Crown molding slim



Crown molding wide



Size:L3700mm

Center joint bar



Center joint bar with drain

Corner joint bar (internal)



Corner joint bar (external)

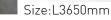




47

Color variation








Easy-clip molding



Quick installation

This molding will help installations Installing frame molding + Base where the works are difficult such as a recessed wall construction. Inserting EVER ART BOARD



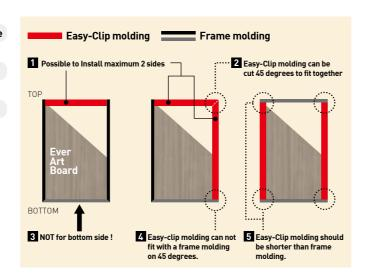
Color variation



*The base will be only beige color

Molding /Aluminum /thermal resistance PVC

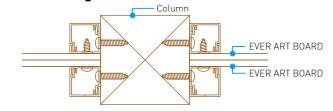
Size:L3650mm (included the base L1850mm x 2 pieces)

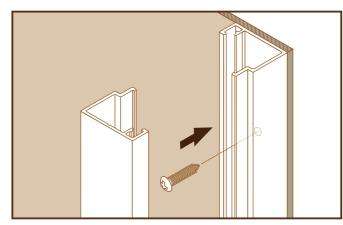


Square frame Material: Aluminum/laminated We can offer the color by your request.



For installing on a column



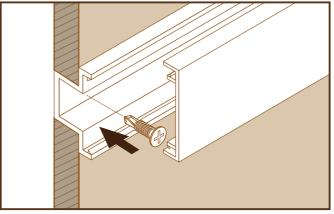


Size:L3700mm

For installing on a wall



Joint frame



Frame end cover (wooden texture 30x10)



Frame end cover (wooden texture 30x15)



Color variation

















Frame end cover (bamboo texture 22x15)



Color variation



Antique Bamboo







Material: Aluminum/laminated

Frame center cover (wooden texture 30x10)



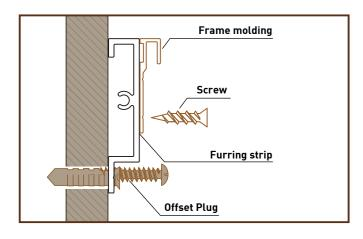
Frame center cover (wooden texture 30x15)

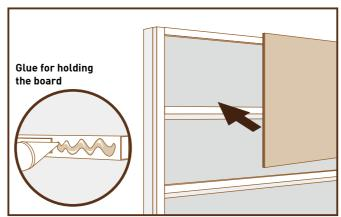


White Pine

Frame center cover (bamboo texture 22x15)





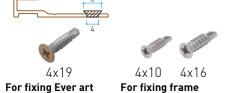


Furring strip



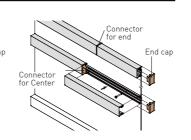
Screw

Material: Stainless steel 304



4x25 For fixing frame For fixing frame moldings on general moldings on general aluminum frames. concrete walls.

End caps for Joint cover



Material: Aluminum/anodized

Offset plug

board on general

aluminum frames.

Material: Stainless steel 304



EVER ART BOARD Soft glue



For fixing the EVER ART BOARD.

EVER ART BOARD Repair sticker



EVER ART BOARD Sticker

For temporary taping of the EVER ART BOARD. (both side sticker)



For repairing scratches on the EVER ART BOARD.

Size:W20xT1.1xL10000mm

Size:W280x from L1000mm

EVER ART **BOARD** SIGN

We can make custom LED signs from your digital product designs.



COMBINATION WITH LIGHTING SIGN AND EVER ART **BOARD**

General sign system



Wiring

It is required to wire each character separately

Installing the characters

Positioning, hole drilling and adjustment

Pricing

Unit price x number of characters

Wiring Only one line

Installing the characters

Only setting one completed panel = Speedy workability

EVER ART BOARD Sign system

Pricing

Set price

For commercial facade





For reception sign **ABC**

For pictogram sign i & 🛉

Front emission



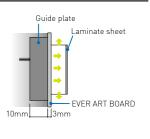
Minimum font size (H):30mm Maximum font size (H):250mm Material: acrylic resin

Guide plate

Side emission



Minimum font size (H):30mm Maximum font size (H):250mm Material: acrylic resin





unique patterns that offer beauty to any space.




at the night by using lighting effect.



DESIGN PANEL

SHINE COPPER **BLACK**

Material: Aluminum+PE/painted

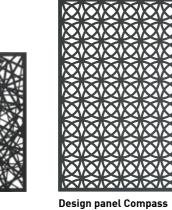


Design panel Cross

W600xD3xH1265

W1140 W1140xD3xH1760























W600xD3xH1265

W1140 W1140xD3xH1760

Design panel Cube

W600xD3xH1265

W1140 W1140xD3xH1760





W1140


Design panel Argo					
760					

W600xD3xH1265 W1140 W1140xD3xH1760

Design panel Stripe



W1140 W1140xD3xH1760











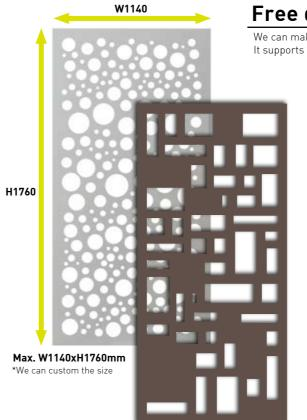
Type W480 : 4 pcs Type W600 : 4 pcs Type W1140 : 10 pcs

Fixing braket 4 pcs/set 13xH43mr 6 pcs/set 13xH43mm Material: Stainless steel

FREE DESIGN

Material: Aluminum+PE/painted



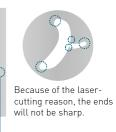


Free design possibility

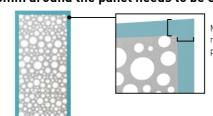
We can make custom laser-cut panel based on your digital product designs. It supports not only patterns but also logos and text design cutouts.

Custome-made only for you!





35mm around the panel needs to be empty design.



More than 35mm should be no design because of the product stability.





*SILVER, BROWN: Max. W750xH1500mm *BLACK, SILVER, COPPER: Max.W1140xH1760mm

Please submit the design data by E-mail in the following format.

- * Design data such as line drawings and figures created with Adobe Illustrator CS6 or lower.Full outline data for characters.
 * Image data such as JPEG / GIF / TIFF / EPS can also be accepted. (A separate trace fee will be charged)

Takasho Co.,Ltd.

20-1, Minami-akasaka, Kainan, Wakayama, 642-0017, Japan TEL: +81-(0)73-486-2533

> FAX : +81-(0)73-486-2563 email :takasho-global@takasho.co.jp Web : https://takasho.co.jp



Takasho EU Branch office

Max-Eyth Straße 2 74405 Gaildorf-Unterrot, Germany
TEL: +49-(0)7971-9688-0
FAX: +49-(0)7971-9688-20
email:kundenservice@takasho.de
Web: https://www.takasho.de
https://alu-artport.de



Takasho Garden Living India Pte. Ltd.

E-17, Siddhi Vinayak Towers, Behind DCP Office, Off. S. G. Highway, Makarba, Ahmedabad 380 051Gujarat, India TEL:+91-79-4898-251 email:customerservice@takasho.in



Takasho Vietnam Office

The 4C floor of 86 Xuan Thuy St. Thao Dien Ward,
District 2, HCMC, Vietnam
TEL: +84-[0]8-6656-1648
FAX: +84-[0]8-6656-1648



Takasho Shanghai Office

Flat 25G, No379, Pudong(S) Rd., Shanghai China, 200120 TEL: +86-21-3383-1280 FAX: +86-21-3383-1279



VegTrug Limited

2 Crown Gate, Wyncolls Road Severalls Business Park Colchester, Essex CO4 9HZ United Kingdom TEL: +44-1206-230025



Takasho Australasia Pty.Ltd.

32, Mickle street Dandenong South Victroia 3175, Australia TEL: +61-3-9706-4438
FAX: +61-3-9706-4439
email:ahogg@takasho.com.au
Web: http://www.takasho.com.au



Takasho Korea Branch Office

718-1 Doil Dong, Pyoungteck City, Kyounggido, Korea, 459-090 TEL: +82-31-662-6884 FAX: +82-31-662-6885 email: takasho-global@takasho.co.jp Web: http://www.takasho.co.kr



Hongkong Takasho Holdings Co., Ltd.

8/F., Richmond Comm. Bldg.109 Argyle St., Mong Kok, Kowloon, Hong Kong TEL :+86 792-481-5673



Jiangxi Takasho Import-Export Trade Co.,Ltd. Jiujiang Takasho Gardening Product Co.,Ltd.

South Garden, Gold Industry Garden, Ruichang City, Jiangxi Province, China, 332200 TEL: +86-[0]792-4815788 FAX: +86-[0]792-4815675



VegTrug USA Inc.

208 Progress Drive Montgomeryville PA 18936 United States of America TEL: +1-(888)-908-2008